








## KEY CABINET SC







Model SC 100

**U** 

SECURITY LEVEL Key cabinet with robust metal housing

J

**DESIGN** Body: Single-walled

**Door** Single-walled **Hinges**: Internal

Door opening angle: 90°

Mounting holes: 4 fixing holes in the backwall

with height-adjustable, numbered, different colored hook bars


P

LOCKING Cylinder locks

2 nickeled key per lock

6

PAINTING Light gray, RAL 7035




## KEY CABINET SC











SC 42

SC 64

SC 100

SC 400

Model	Extern Height	al dim. Width	in mm Depth	Number Hooks	Door 1 / 2-leaf	Number Partition walls	Weight (Kg)
SC 42	350	270	80	42	1-leaf	0	4
SC 64	450	300	80	64	1-leaf	0	5
SC 100	550	380	80	100	1-leaf	0	8
SC 400	550	730	140	400	2-leaf	2	21

## 2 LOCKING OPTIONS

	Standardlocking
Model	Cylinder locks
SC 42	
SC 64	<b>.</b>
SC 100	
SC 400	

 $As of 01/2022 - decorative \ material \ not included \ in \ the scope \ of \ delivery-\ Technical \ changes \ reserved.$ 

